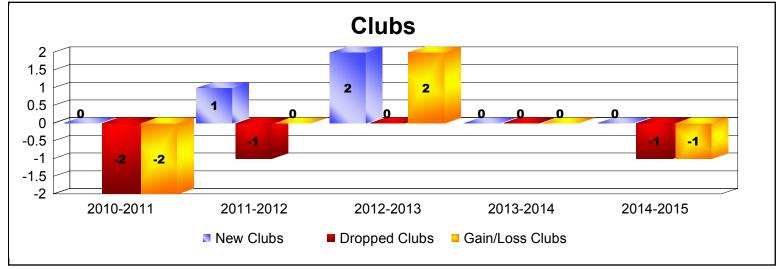
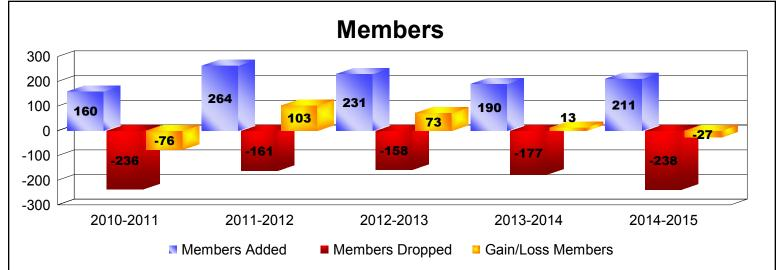
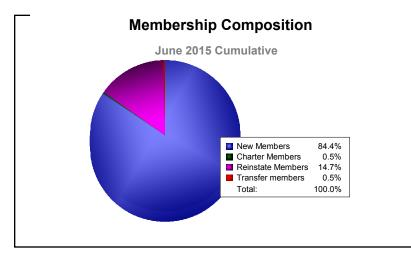
District LC 6

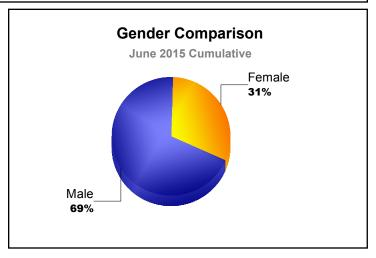
As of June 2015 Cumulative

Year	New Clubs	Dropped Clubs	Gain/ Loss Clubs	New Members	Charter Members	Reinstate Members	Transfer Members	Total Member Added	Total Members Dropped	Gain/ Loss Members
2010-2011	0	-2	-2	141	0	14	5	160	-236	-76
2011-2012	1	-1	0	210	23	26	5	264	-161	103
2012-2013	2	0	2	182	41	6	2	231	-158	73
2013-2014	0	0	0	177	0	8	5	190	-177	13
2014-2015	0	-1	-1	178	1	31	1	211	-238	-27
Average	1	-1	0	178	13	17	4	211	-194	17









MBR0065 Page 1 of 1 7/23/2015 9:08:20AM